Last Updated: 8/15/2014



## **Blackboard Learn**

## **Managing Test Scoring Options**

A test has five options for scoring, by

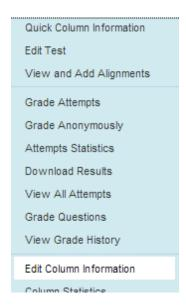
- 1. Highest grade.
- 2. Lowest grade.
- 3. First graded attempt.
- 4. Last graded attempt (default option).
- 5. Average of graded attempts.
- 1. To change the scoring, select **Tests** under the **Grade Center** under **Course Management** in the left navigation menu.



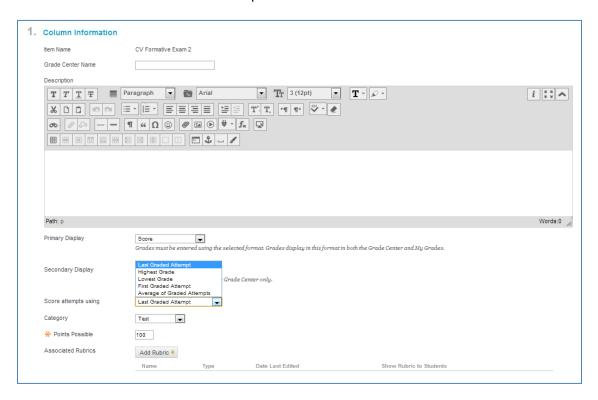
2. In the Grade Center: Tests table, select the down arrow (Action Link) next to the test.



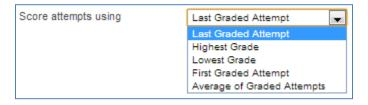
3. Select **Edit Column Information** from the drop down menu.



The **Column Information** for the test selected will open.



- 4. Scroll down to **Score attempts using** and select which grade option should be used as the final value.
  - i. Last Graded Attempt will use the most recent attempt that has been graded.
  - ii. **Highest Grade** uses the highest grade out of all graded attempts.
  - iii. Lowest Grade uses the lowest grade out of all graded attempts.
  - iv. **First Graded Attempt** keeps the grade applied to the first attempt that was graded, even if subsequent attempts were also graded.
  - v. **Average of Graded Attempts** calculates the average score of all graded attempts.



5. Click **Submit** to apply changes.